

INSTRUCTIONS FOR: MODULAR CORNER FLOOR AND WALL CABINETS 865mm MODEL NO'S: APMS60, APMS61

Thank you for purchasing a Sealey product. Manufactured to a high standard, this product will, if used according to these instructions, and properly maintained, give you years of trouble free performance.

IMPORTANT: PLEASE READ THESE INSTRUCTIONS CAREFULLY. NOTE THE SAFE OPERATIONAL REQUIREMENTS, WARNINGS & CAUTIONS. USE THE PRODUCT CORRECTLY AND WITH CARE FOR THE PURPOSE FOR WHICH IT IS INTENDED. FAILURE TO DO SO MAY CAUSE DAMAGE AND/OR PERSONAL INJURY AND WILL INVALIDATE THE WARRANTY. KEEP THESE INSTRUCTIONS SAFE FOR FUTURE USE.



Refer to Instruction Manual

1. SAFETY

WARNING! Ensure Health & Safety, local authority, and general workshop practice regulations are adhered to when using this storage system.

✓ Locate in a suitable work area.

Protective

Gloves

- ✓ Keep the work area clean, uncluttered and ensure there is adequate lighting.
- WARNING! Use storage on level and solid ground, preferably concrete.
- Keep the storage system clean and tidy in accordance with good workshop practice.
- \checkmark Keep children and unauthorised persons away from the work area.
- * **DO NOT** use the storage system for any purpose other than that for which it is designed.
- **× DO NOT** use the storage system outdoors.
- DO NOT place the storage system in a damp or wet location or an area where there is condensation.
- DO NOT clean the storage system with any solvents which may damage the surfaces or the protective coating.
- **DO NOT** move the storage system when there are items placed inside.
- **× DO NOT** step on the shelves.
- **x DO NOT** overload the storage system.

2. INTRODUCTION

Modular storage system ideal for any garage/workshop. Durable construction that will last for years. Easily adjusts to specific needs. Purchase a simple base cabinet or create a full workshop storage system.

Standard features include:

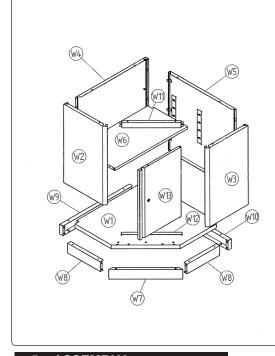
- · Modular design to enable easy upgrading.
- Tough and durable construction with a hammered metal finish on the doors and drawers.
- Aluminium handles and drawer pulls.
- Ball bearing slides throughout.
- · Choice of worktop pressed wood or stainless steel.
- · Gas struts on wall cabinet doors or simple tambour front.
- Floor cabinets feature adjustable shelves.
- All pieces are fully welded except Model No's APMS55, APMS56 and APMS60 Floor Cabinets which require simple assembly.
- · Each unit supplied with a lock and two keys (except wall cabinets).

3. SPECIFICATION

Model No:	APMS60	APMS61
Overall Size (W x D x H)		. 865 x 865 x 350mm

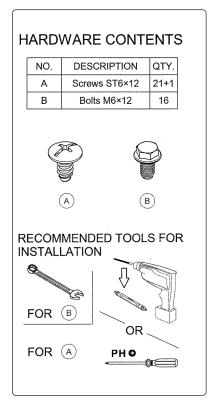
4. CONTENTS

APMS60

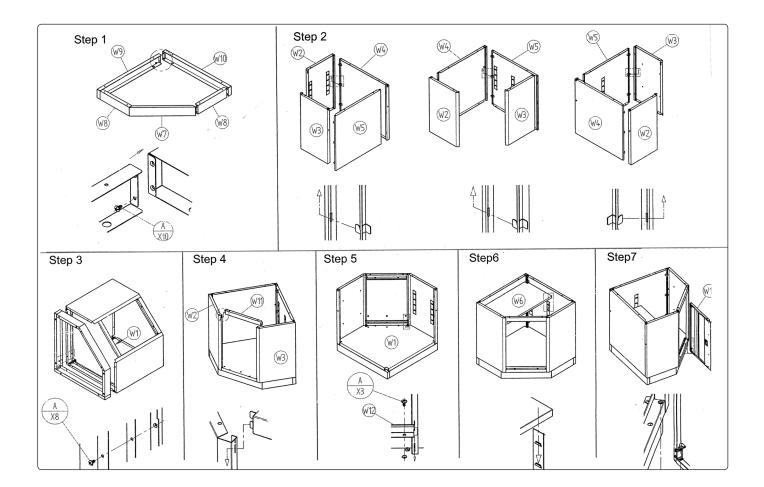


PARTS LIST ITEM DESCRIPTION QTY. W1 Bottom Panel 1 W2 Left Side Panel 1 Right Side Panel 1 W3 Left Back Panel W4 1 W5 Right Back Panel 1

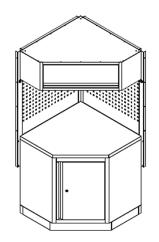
W6	Adjustable Shelf	1
W7	Base Front Panel	1
W8	Base short Side Panel	2
W9	Base long Side Panel	1
W10	Base back Panel	1
W11	Ledge Panel	1
W12	Baffle	1
W13	Door	1

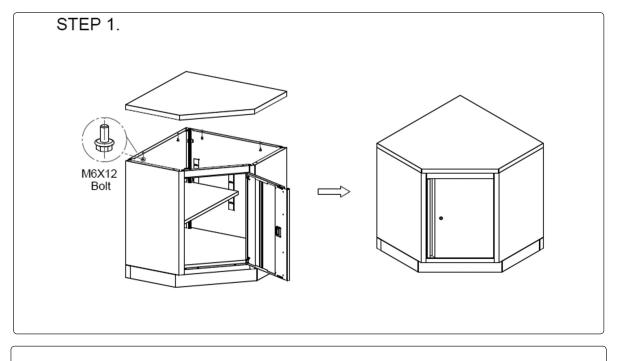


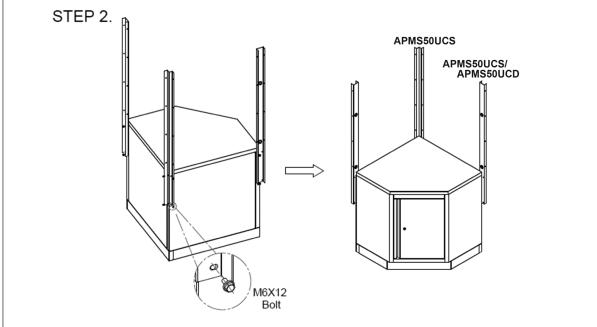
5. ASSEMBLY

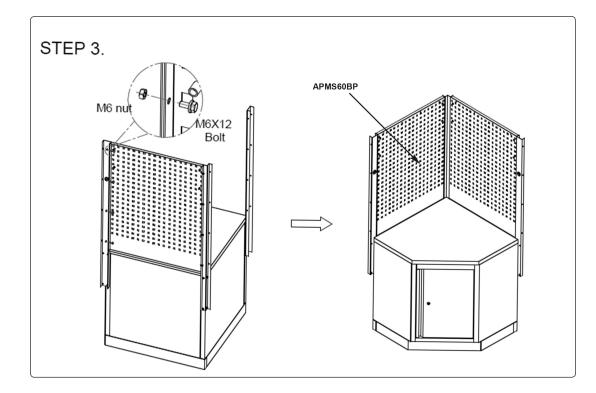


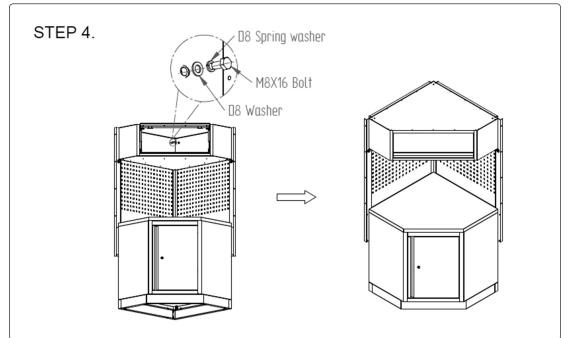
STORAGE ASSEMBLY INSTRUCTIONS











Parts support is available for this product. To obtain a parts listing and/or diagram, please log on to www.sealey.co.uk, email sales@sealey.co.uk or telephone 01284 757500.

